







DOOR STYLE GUIDE 2024









Table of Contents

FLAT PANEL	
Alpine	1
Austin	2
Bradford	3
Cambridge	4
Chadwick	5
Dawson	6
Dover	7
Franklin	8
Freemont	9
Heritage	10
Lancaster	11
Lexington	12
Lincoln	13
London	14
Newport	15
Palmer	16
Parliament	17
Penbrook	18
Princeton	19
Timbery	20
CI 4.D	
SLAB	24
Marquis	21
Townhouse	22
RAISED PANEL	
Carlton	23
Hallmark	24
Harvard	25
Kenley	26
Kenwood	27
Royale	28
Washington	29
Windsor	30
APPLIED MOLDING	
Brixton	31
Shaw	32
Ctarling	22

Sterling


Vermont

33

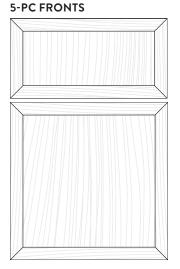
34

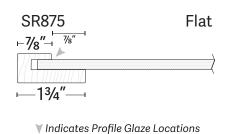
Architectural Style Guide:

- A Arts & Crafts
- **C** Contemporary
- T Traditional
- X Transitional









ALPINE





DOOR FEATURES

- 1/8" wide stiles and rails
- ¾" solid wood frame with a ¼" veneer MDF center panel

DOOR OPTIONS

- 5-Piece Fronts
- Overlays: Standard, Modified, Full
- Panel options: Open for Glass & Reverse Raised Panel



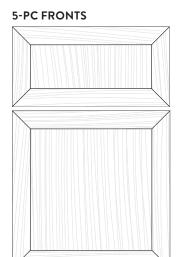
Shown in Oyster

NOTES

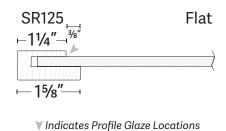












AUSTIN





DOOR FEATURES

- 11/4" wide stiles and rails
- ¾" solid wood frame with a ¼" veneer MDF center panel

DOOR OPTIONS

- 5-Piece Fronts
- Overlays: Standard, Modified, Full
- Panel options: Open for Glass & Reverse Raised Panel



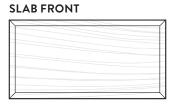
Shown in Macadamia

NOTES

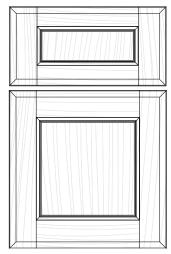




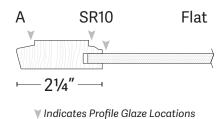




5-PC FRONTS







BRADFORD



Rustic Oak | Auburn

DOOR FEATURES

- 21/4" wide stiles and bottom rail
- 3½" top rail with a 1¼" high eyebrow arch
- ¾" solid wood frame with a ¼" veneer
 MDF center panel

DOOR OPTIONS

- · Slab & 5-Piece
- Overlays: Standard, Modified, Full
- Panel options: Open for glass,
 Beadboard, Reverse Raised Panel



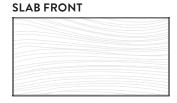
Shown in Maple Smoky Taupe

NOTES

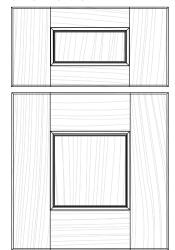




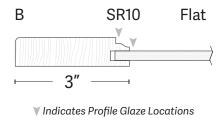




5-PC FRONTS







CAMBRIDGE



Maple | Lily

DOOR FEATURES

- 3" wide stiles and rails
- ¾" solid wood frame with a ¼" veneer
 MDF center panel

DOOR OPTIONS

- Slab & 5-Piece
- Overlays: Standard, Modified, Full
- Panel options: Open for glass,
 Beadboard, Reverse Raised Panel

NOTES

- Minimum cabinet width: 12" in Standard Overlay
- Reversed Raised Panel required for Quartersawn White Oak



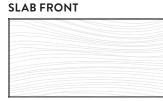


This seal is your assurance that we are doing our part to help preserve our environment. For more information on the Environmental Stewardship Program, please visit www.greencabinetsource.org

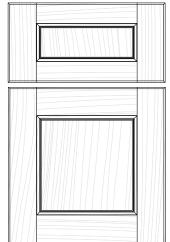


Shown in Hickory North Pier

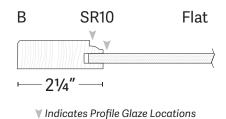




5-PC FRONTS







CHADWICK



Oak | Espresso

DOOR FEATURES

- 21/4" wide stiles and rails
- ¾" solid wood frame with a ¼" veneer MDF center panel

DOOR OPTIONS

- Slab & 5-Piece
- Overlays: Standard, Modified, Full
- Panel options: Open for glass,
 Beadboard, Reverse Raised Panel

- Minimum cabinet width: 9"
- Reversed Raised Panel required for Quartersawn White Oak

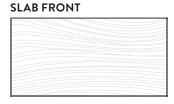


Shown in Maple Natural

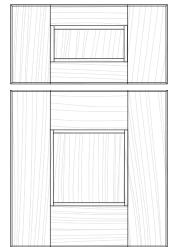




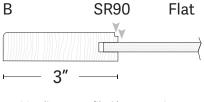




5-PC FRONTS







▼ Indicates Profile Glaze Locations

DAWSON



Maple | Jet

DOOR FEATURES

- 3" wide stiles and rails
- ¾" solid wood frame with a ¼" veneer MDF center panel

DOOR OPTIONS

- Slab & 5-Piece
- Overlays: Standard, Modified, Full
- Panel options: Open for glass,
 Beadboard, Reverse Raised Panel

NOTES

- Minimum cabinet width: 12" in Standard Overlay
- Reversed Raised Panel required for Quartersawn White Oak





This seal is your assurance that we are doing our part to help preserve our environment. For more information on the Environmental Stewardship Program, please visit www.greencabinetsource.org



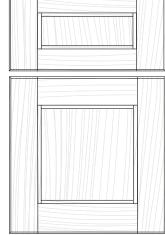
Shown in Moss

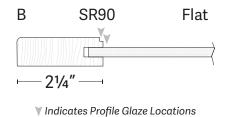




COUNTRYSIDE CABINETS

5-PC FRONTS





DOVER



Rustic Hickory | North Pier

DOOR FEATURES

- 21/4" wide stiles and rails
- 3/4" solid wood frame with a 1/4" veneer MDF center panel

DOOR OPTIONS

- Slab & 5-Piece
- Overlays: Standard, Modified, Full
- · Panel options: Open for glass, Beadboard, Reverse Raised Panel



Shown in Maple North Pier

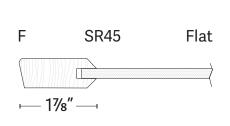
- Minimum cabinet width: 9"
- · Reversed Raised Panel required for Quartersawn White Oak











FRANKLIN



MDF | White Ice

DOOR FEATURES

- 17/8" wide stiles and rails
- ¾" solid wood frame with a ¼" veneer
 MDF center panel

DOOR OPTIONS

- Slab
- Overlays: Standard, Modified, Full & Standard Box Construction
- Not Available: Open for glass,
 Beadboard, Reverse Raised Panel

NOTES

• Minimum cabinet width: 9"

SPECIES & FINISHES





SLAB FRONT





WHEAT Maple


CANYON Maple

DRIFTWOODMaple

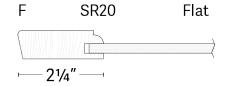












FREEMONT



Maple | Wheat

DOOR FEATURES

- 21/4" wide stiles and rails
- ¾" solid wood frame with a ¼" veneer
 MDF center panel

DOOR OPTIONS

- Slab
- Overlays: Standard, Modified, Full & Standard Box Construction
- Not Available: Open for glass,
 Beadboard, Reverse Raised Panel

NOTES

• Minimum cabinet width: 9"

SPECIES & FINISHES









WHEAT Maple

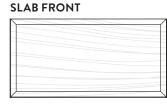
CANYON Maple

DRIFTWOODMaple

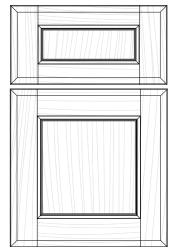




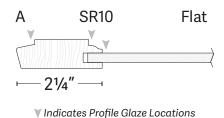




5-PC FRONTS







HERITAGE





Rustic Hickory | Dusr

DOOR FEATURES

- 21/4" wide stiles and bottom rail
- 4" top rail with a 134" high cathedral arch
- ¾" solid wood frame with a ¼" veneer
 MDF center panel

DOOR OPTIONS

- Slab & 5-Piece
- Overlays: Standard, Modified, Full
- Panel options: Open for glass,
 Beadboard, Reverse Raised Panel



Shown in Maple Divinity

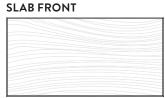
- Minimum cabinet width: 12"
- Reversed Raised Panel required for Quartersawn White Oak





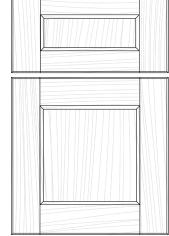
This seal is your assurance that we are doing our part to help preserve our environment. For more information on the Environmental Stewardship Program, please visit www.greencabinetsource.org

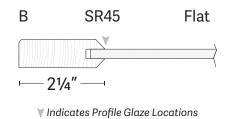




COUNTRYSIDE CABINETS

5-PC FRONTS





LANCASTER



Maple | Flint

DOOR FEATURES

- 21/4" wide stiles and rails
- 3/4" solid wood frame with a 1/4" veneer MDF center panel

DOOR OPTIONS

- · Slab & 5-Piece
- Overlays: Standard, Modified, Full
- · Panel options: Open for glass, Beadboard, Reverse Raised Panel

- Minimum cabinet width: 9"
- · Reversed Raised Panel required for Quartersawn White Oak



Shown in Slate



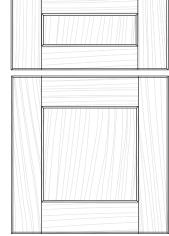


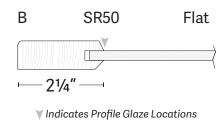




COUNTRYSIDE CABINETS

5-PC FRONTS





LEXINGTON



All MDF | Slate

DOOR FEATURES

- 21/4" wide stiles and rails
- 3/4" solid wood frame with a 1/4" veneer MDF center panel

DOOR OPTIONS

- · Slab & 5-Piece
- Overlays: Standard, Modified, Full
- · Panel options: Open for glass, Beadboard, Reverse Raised Panel



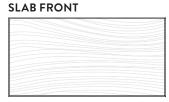
Shown in Lily

NOTES

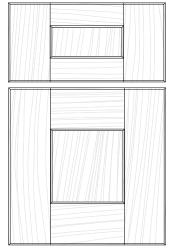




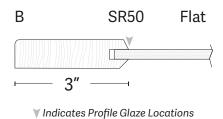




5-PC FRONTS







LINCOLN



Maple | Dusk

DOOR FEATURES

- 3" wide stiles and rails
- ¾" solid wood frame with a ¼" veneer MDF center panel

DOOR OPTIONS

- Slab & 5-Piece
- Overlays: Standard, Modified, Full
- Panel options: Open for glass,
 Beadboard, Reverse Raised Panel

- Minimum cabinet width: 12" in Standard Overlay
- Reverse Raised Panel required for Quartersawn White Oak



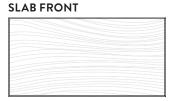


This seal is your assurance that we are doing our part to help preserve our environment. For more information on the Environmental Stewardship Program, please visit www.greencabinetsource.org

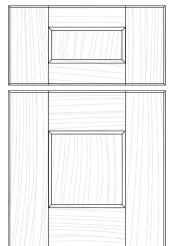


Shown in Maple Ink

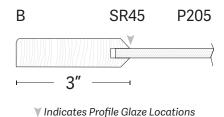




5-PC FRONTS







LONDON




Reversed Raised Panel Quartersawn White Oak | Briar

DOOR FEATURES

- 3" wide stiles and rails
- ¾" solid wood frame with a ¼" veneer
 MDF center panel

DOOR OPTIONS

- Slab & 5-Piece
- Overlays: Standard, Modified, Full
- Panel options: Open for glass,
 Beadboard, Reverse Raised Panel



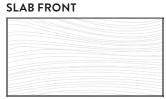
Shown in Lily

- Minimum cabinet width: 12" in Standard Overlay
- Reverse Raised Panel required for Quartersawn White Oak



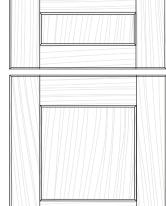


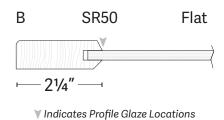




COUNTRYSIDE CABINETS

5-PC FRONTS





NEWPORT



Oak | Harvest

DOOR FEATURES

- 21/4" wide stiles and rails with a 21/4" center stile
- 3/4" solid wood frame with a 1/4" veneer MDF center panel

DOOR OPTIONS

- · Slab & 5-Piece
- Overlays: Standard, Modified, Full
- · Panel options: Open for glass, Beadboard



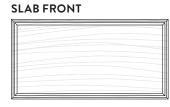
Shown in Maple Natural

- Minimum cabinet width: 12"
- Not available in Quartersawn White Oak



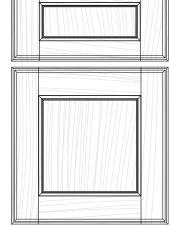


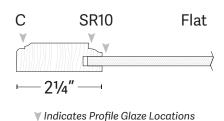




COUNTRYSIDE







PALMER



Maple | Bisque | Brown Glaze

DOOR FEATURES

- 21/4" wide stiles and rails
- 3/4" solid wood frame with a 1/4" veneer MDF center panel

DOOR OPTIONS

- Slab & 5-Piece
- Overlays: Standard, Modified, Full
- Panel options: Open for glass,
 Beadboard, Reverse Raised Panel

- Minimum cabinet width: 9"
- Reverse Raised Panel required for Quartersawn White Oak

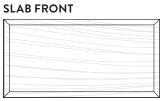


Shown in Maple Natural

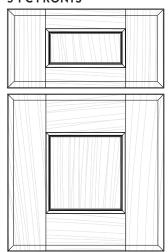




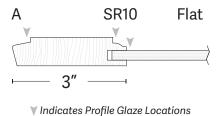




5-PC FRONTS







PARLIAMENT



DOOR FEATURES

- 3" wide stiles and rails
- ¾" solid wood frame with a ¼" veneer
 MDF center panel

DOOR OPTIONS

- Slab & 5-Piece
- Overlays: Standard, Modified, Full
- Panel options: Open for glass,
 Beadboard, Reverse Raised Panel

- Minimum cabinet width: 12" in Standard Overlay
- Reverse Raised Panel required for Quartersawn White Oak







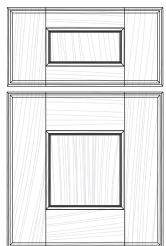


Shown in Maple Natural

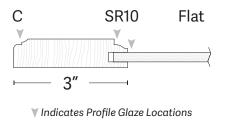


5-PC FRONTS

SLAB FRONT







PENBROOK



All MDF | Mist

DOOR FEATURES

- 3" wide stiles and rails
- ¾" solid wood frame with a ¼" veneer
 MDF center panel

DOOR OPTIONS

- Slab & 5-Piece
- Overlays: Standard, Modified, Full
- Panel options: Open for glass,
 Beadboard, Reverse Raised Panel

- Minimum cabinet width: 12" in Standard Overlay
- Reverse Raised Panel required for Quartersawn White Oak







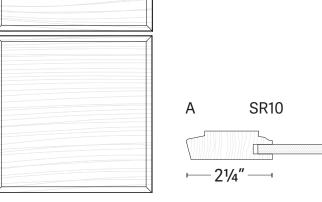


Shown in Maple Natural





Flat



PRINCETON



All MDF | Bisque

DOOR FEATURES

- 21/4" wide stiles and rails
- ¾" solid wood frame with a ¼" veneer
 MDF center panel

DOOR OPTIONS

- Slab
- Overlays: Standard, Modified, Full & Standard Box Construction
- Not Available: Open for glass,
 Beadboard, Reverse Raised Panel

NOTES

• Minimum cabinet width: 9"

SPECIES & FINISHES





SLAB FRONT





WHEAT Maple

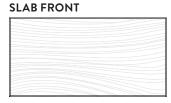
CANYON Maple

DRIFTWOODMaple

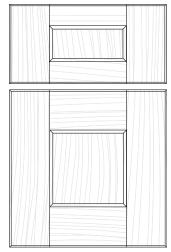






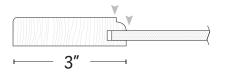


5-PC FRONTS





B-SR20-P205



▼ Indicates Profile Glaze Location

TIMBERY



Maple | Pewter

DOOR FEATURES

- 3" wide stiles and rails
- ¾" solid wood frame with a ¼" veneer
 MDF center panel

DOOR OPTIONS

- Slab & 5-Piece
- Overlays: Standard, Modified, Full
- Panel options: Open for glass,
 Beadboard, Reverse Raised Panel

- Minimum cabinet width: 12" in Standard Overlay
- Reverse Raised Panel required for Quartersawn White Oak










Shown in Maple Natural







Slab Wood Edge



Profile Glaze is not available

MARQUIS Quartersawn White Oak | Canyon

DOOR FEATURES

 Constructed from ¾" medium density furniture board with a ¾6" thick wood edge

DOOR OPTIONS

- Slab
- Overlays: Standard, Modified, Full

- Minimum cabinet width: 9"
- Not available in Rustics




Shown in Maple Natural











Slab Taped Edge

Profile Glaze is not available

TOWNHOUSE

MDF | White Ice

DOOR FEATURES

 Constructed from ³/₄" medium density furniture board with veneered taped edges

DOOR OPTIONS

- Slab
- Overlays: Standard, Modified, Full

- Minimum cabinet width: 9"
- Not available in rustics

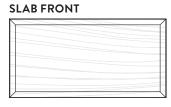


Shown in Maple North Pier

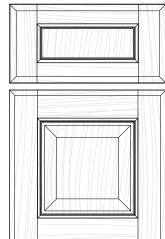




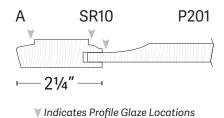




5-PC FRONTS







CARLTON





DOOR FEATURES

- 21/4" wide stiles and bottom rail
- 3½" top rail with a 1¼" high eyebrow arch
- 34" solid wood frame with a 5%" solid wood center panel

DOOR OPTIONS

- · Slab & 5-Piece
- Overlays: Standard, Modified, Full
- · Panel options: Open for glass

NOTES

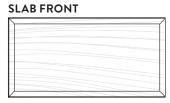


Shown in Maple Natural

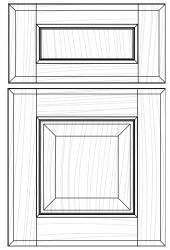




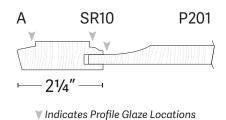




5-PC FRONTS







HALLMARK



Hickory | Dune

DOOR FEATURES

- 21/4" wide stiles and rails
- 3/4" solid wood frame with a 5/8" solid wood center panel

DOOR OPTIONS

- · Slab & 5-Piece
- Overlays: Standard, Modified, Full
- Panel options: Open for glass

NOTES

 Minimum cabinet width: 12" in Standard Overlay

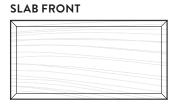


Shown in Maple Natural

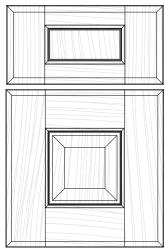




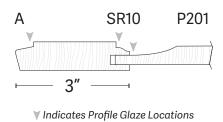




5-PC FRONTS







HARVARD All MDF | Macadamia



DOOR FEATURES

• 3" wide stiles and rails

 ¾" solid wood frame with a ½" solid wood center panel

DOOR OPTIONS

- · Slab & 5-Piece
- Overlays: Standard, Modified, Full
- · Panel options: Open for glass

NOTES

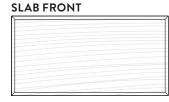


Shown in Maple Driftwood & Serenity

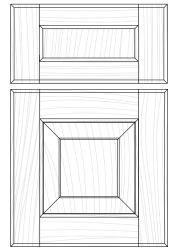




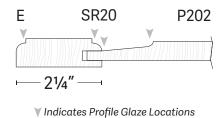




5-PC FRONTS







KENLEY



Quartersawn White Oak Driftwood

DOOR FEATURES

- 21/4" wide stiles and rails
- ¾" solid wood frame with a ½" solid wood center panel

DOOR OPTIONS

- · Slab & 5-Piece
- Overlays: Standard, Modified, Full
- · Panel options: Open for glass

NOTES

 Minimum cabinet width: 12" in Standard Overlay

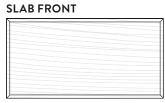


Shown in Maple Natural

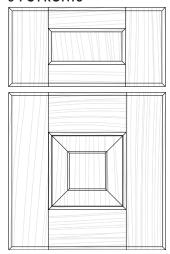




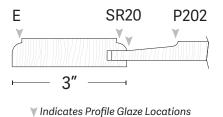




5-PC FRONTS







KENWOOD



Maple | Graphite

DOOR FEATURES

- 3" wide stiles and rails
- 3/4" solid wood frame with a 5/8" solid wood center panel

DOOR OPTIONS

- · Slab & 5-Piece
- Overlays: Standard, Modified, Full
- · Panel options: Open for glass

NOTES

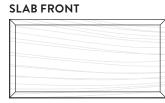


Shown in Maple Natural

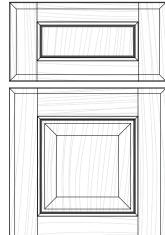




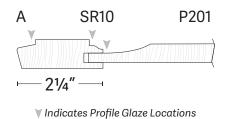




5-PC FRONTS







ROYALE





DOOR FEATURES

- 21/4" wide stiles and bottom rail
- 4" top rail with a 134" high cathedral arch
- ¾" solid wood frame with a ½" solid wood center panel

DOOR OPTIONS

- · Slab & 5-Piece
- Overlays: Standard, Modified, Full
- · Panel options: Open for glass

NOTES



Shown in Maple Natural

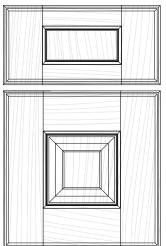




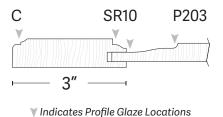


5-PC FRONTS

SLAB FRONT







WASHINGTON

Maple | Bisque | Brown Glaze

DOOR FEATURES

- 3" wide stiles and rails
- ¾" solid wood frame with a ½" solid wood center panel

DOOR OPTIONS

- · Slab & 5-Piece
- Overlays: Standard, Modified, Full
- · Panel options: Open for glass

NOTES

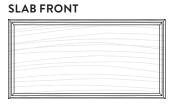


Shown in Rustic Hickory Natural

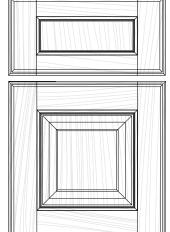




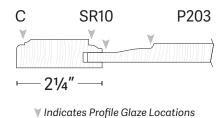




5-PC FRONTS







WINDSOR



Rustic Hickory | Natural

DOOR FEATURES

- 21/4" wide stiles and rails
- 3/4" solid wood frame with a 5/8" solid wood center panel

DOOR OPTIONS

- · Slab & 5-Piece
- Overlays: Standard, Modified, Full
- · Panel options: Open for glass

NOTES

 Minimum cabinet width: 12" in Standard Overlay



Shown in Maple Natural





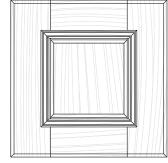


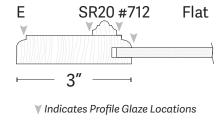
SLAB FRONT



COUNTRYSIDE

5-PC FRONTS





BRIXTON



Maple | Nautical

DOOR FEATURES

- 3" wide stiles and rails
- ¾" solid wood frame with a ¼" veneer MDF center panel

DOOR OPTIONS

- · Slab & 5-Piece
- Overlays: Standard, Modified, Full
- Panel options: Open for glass, Beadboard, Reverse Raised Panel

- Minimum cabinet width: 12" in Standard Overlay
- Reverse Raised Panel required for Quartersawn White Oak





This seal is your assurance that we are doing our part to help preserve our environment. For more information on the Environmental Stewardship Program, please visit www.greencabinetsource.org

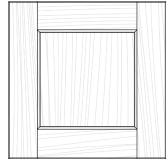


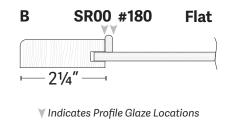
Shown in Maple Natural





5-PC FRONTS





SHAW Maple | Oyster



DOOR FEATURES

- 21/4" wide stiles and rails
- ¾" solid wood frame with a ¼" veneer MDF center panel

DOOR OPTIONS

- · Slab & 5-Piece
- Overlays: Standard, Modified, Full
- Panel options: Open for glass, Beadboard, Reverse Raised Panel

- Minimum cabinet width: 9"
- Reverse Raised Panel required for Quartersawn White Oak



Shown in Maple Natural

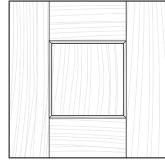


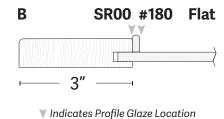




SLAB FRONT COUNTRYSIDE CABINETS

5-PC FRONTS





STERLING



Maple | Briar | Black Glaze

DOOR FEATURES

- 3" wide stiles and rails
- ¾" solid wood frame with a ¼" veneer MDF center panel

DOOR OPTIONS

- Slab & 5-Piece
- Overlays: Standard, Modified, Full
- Panel options: Open for glass, Beadboard, Reverse Raised Panel




Shown in Hickory North Pier

- Minimum cabinet width: 12" in Standard Overlay
- Reverse Raised Panel required for Quartersawn White Oak





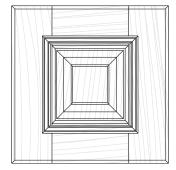
This seal is your assurance that we are doing our part to help preserve our environment. For more information on the Environmental Stewardship Program, please visit www.greencabinetsource.org



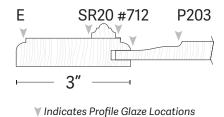
SLAB FRONT



5-PC FRONTS







VERMONT



Maple | Divinity

DOOR FEATURES

- 3" wide stiles and rails
- 3/4" solid wood frame with 5/8" solid wood center panel

DOOR OPTIONS

- · Slab & 5-Piece
- Overlays: Standard, Modified, Full
- · Panel options: Open for glass

NOTES



Shown in Maple Natural



